

MEETING AGENDA – Wednesday, December 12th, 2018 1:30 PM FloridaWest Economic Development Alliance - Board of Director's Meeting Co:Lab, 3rd Floor Conference Room 418 W Garden Street - Pensacola, Florida 32502

1. Call to Order Donnie McMahon 2. Meeting publicly noticed – 11/28/2018 Donnie McMahon 3. Public Comment Donnie McMahon 4. Action Items Donnie McMahon

a. Approve November 14th, 2018 Minutes b. Approval of November 2018 Financials c. Approval of FloridaWest Audit

5. Discussion Items

a. Bluffs Update Baskerville Donovan b. Sunshine Briefing Margaret Stopp c. FloridaWest Office Space Scott Luth Scott Luth

d. ED Project Updates

i. Cybersecurity Implementation Update

ii. Co:Lab

iii. Business Development iv. Marketing/Workforce

e. ED Calendar Review

f. Triumph/Legislative Funding Requests

Other Business

i. Membership ii. Local Marketing iii. Workforce Development iv. PEDC Bylaw Review Update

6. Adjourn

Next Meeting: Wednesday, January 9th 1:30 pm

Fiscal Year Meeting Schedule

Wednesday, January 9th 1:30 pm

Wednesday, February 13th 1:30 pm

Wednesday, March 13th 1:30 pm

Wednesday, April 10th 1:30 pm

Wednesday, May 8th 1:30 pm

Wednesday, June 12th 1:30 pm

Wednesday, July 10th 1:30 pm

Wednesday, August 14th 1:30 pm

Wednesday, September 11th 1:30 pm

Sena Maddison Scott Luth

Donnie McMahon Karen Sindel Rebecca Ferguson Scott Luth

Donnie McMahon



MINUTES – November 14th, 2018 1:30 PM FloridaWest Economic Development Alliance – Board of Director's Meeting Co: Lab- 418 W Garden Street - 3rd Floor Conference Room

Members Present: Donnie McMahon, Jim Waite, Tim Haag, Lewis Bear, Rebecca Ferguson, Karen Sindel, Verdell Hawkins, Bonita Player

Associate Members Present: Jonathan Tucker

Staff Present: Scott Luth, Melissa Stoker, Danita Andrews, Kelly Reeser, Sena Maddison, Margaret Stopp

Members/Associate Members Not Present: Wendell Smith, Bonita Player, Jonathan Tucker

Public Citizens Present: John Hutchinson, Bob David, Dave Hoxeng

1. Call to Order: The meeting was called to order by Donnie McMahon at 1:30 PM

- 2. Public Notice: This meeting was publicly noticed on November 1, 2018
- 3. Public Comment: Donnie McMahon asked if there was any public comment. There were none.
- 4. Action Items

a. Approve October 17th, 2018 Meeting Minutes:

No modifications needed.

Lewis Bear motioned to approve.

Karen Sindell seconded.

Approved unanimously.

b. Approve October Financials:

No modifications needed.

Lewis Bear motioned to approve.

Karen Sindell seconded.

Approved unanimously.

c. Approval of FloridaWest Office Lease:

The Board expressed desire for an exploration of multiyear lease options in the current office space as well as an exploration for other spaces available throughout the community.

d. Approval of Misc Appropriations Agreement

Karen Sindell motion to approve.

Lewis Bear seconded.

Approved unanimously.

5. Discussion Items:

a. ED Project Updates:

- Cybersecurity Implementation Update Bob David shared a recap of the November 13th Cybersecurity Stakeholder Planning Meeting. There is a shared interest in pursuing additional discussion, with a follow up meeting scheduled for December 14th.
- ii. Co:Lab Renovations are ongoing on the first floor with a tentative completion date of December 1st.

FloridaWest (CEDA) Profit & Loss Budget Performance October through November 2018

	Oct - Nov 18	Budget	\$ Over Budget	% of Budget
Income				
4200 · Associate Membership Dues	1,666.66	40,000.00	-38,333.34	4.17%
4000 · Membership Dues	33,333.33	280,000.00	-246,666.67	11.91%
4410 · Non-Dues Income	22,000.00	50,000.00	-28,000.00	44.0%
4420 · Government Income	25,000.00	150,000.00	-125,000.00	16.67%
4430 · PEDC	100,000.00	650,000.00	-550,000.00	15.39%
4500 · CIE - Rent	14,891.94	179,000.00	-164,108.06	8.32%
4512 · Miscellaneous Income	0.00	1,000.00	-1,000.00	0.0%
Total Income	196,891.93	1,350,000.00	-1,153,108.07	14.59%
Gross Profit	196,891.93	1,350,000.00	-1,153,108.07	14.59%
Expense				
5005 · Bank & Credit Card Fees	2.50	1,000.00	-997.50	0.25%
5060 · Marketing, Adv & Promo/Investor	14,715.39	125,000.00	-110,284.61	11.77%
5066 · Database/Research	1,687.50	20,000.00	-18,312.50	8.44%
5100 · Audit Expense	12,100.00	35,000.00	-22,900.00	34.57%
5105 · Legal Fees	810.00	10,000.00	-9,190.00	8.1%
5120 · Auto Travel	494.99	15,000.00	-14,505.01	3.3%
5140 · Business Travel	11,036.41	60,000.00	-48,963.59	18.39%
5190 · Depreciation Expense	0.00	15,000.00	-15,000.00	0.0%
5200 · Dues & Subscriptions	1,912.00	10,000.00	-8,088.00	19.12%
5310 · Insur-D&O/Liab/Umbrella/EPLI	4,106.88	6,000.00	-1,893.12	68.45%
5410 · Maint & Repair- Computers	1,596.56	15,000.00	-13,403.44	10.64%
5440 · Meeting Expense	1,068.76	2,500.00	-1,431.24	42.75%
5500 · CoLab Expenses	4,524.23	148,000.00	-143,475.77	3.06%
5559 · Workforce Marketing	517.72	20,000.00	-19,482.28	2.59%
5600 · Miscellaneous Expense	117.90	1,000.00	-882.10	11.79%
5610 · Postage	1.42	500.00	-498.58	0.28%
5680 · High Growth Companies	389.25	20,000.00	-19,610.75	1.95%
57000 · Employee Wages & Benefits	92,483.54	785,000.00	-692,516.46	11.78%
5800 · Supplies	763.56	2,000.00	-1,236.44	38.18%
5915 · Telephone	559.52	3,000.00	-2,440.48	18.65%
5925 · Cell Phones	1,693.71	6,000.00	-4,306.29	28.23%
5954 · Copier Expense	0.00	2,000.00	-2,000.00	0.0%
5980 · Rent Expense	7,535.94	48,000.00	-40,464.06	15.7%
Total Expense	158,117.78	1,350,000.00	-1,191,882.22	11.71%
Income	38,774.15	0.00	38,774.15	100.0%

4:58 PM 12/03/18 Accrual Basis

FloridaWest (CEDA) Balance Sheet

As of November 30, 2018 Nov 30, 18

	1101 00, 10
ASSETS	
Current Assets	
Checking/Savings	
1000 · Checking- Private Hancock -363	474,749.19
1010 · Checking - Public Hancock- 355	137,323.47
Total Checking/Savings	612,072.66
Accounts Receivable	
11000 · Accounts Receivable	53,333.33
Total Accounts Receivable	53,333.33
Total Current Assets	665,405.99
Fixed Assets	
1750 · Construction in Progress	61,576.10
1702 · Accum Depr-Leasehold Improvemen	-4,070.00
1655 · Leasehold Improvements	61,050.00
1600 · Furniture and Fixtures	42,086.60
1650 · Computers	25,754.22
1700 · Accum Depreciation Computers	-7,798.31
1701 · Accum Depreciation Furn & Fix	-8,447.41
Total Fixed Assets	170,151.20
Other Assets	
1800 · Security Deposit	1,000.00
Total Other Assets	1,000.00
TOTAL ASSETS	836,557.19
LIABILITIES & EQUITY	
Liabilities	
Current Liabilities	
Other Current Liabilities	
2300 · Other Payables	
2350 · Christmas Club Payable	375.00
Total 2300 · Other Payables	375.00
2400 · Payroll Liabilities	3,677.00
Total Other Current Liabilities	4,052.00
Total Current Liabilities	4,052.00
Total Liabilities	4,052.00
Equity	
3200 · Unrestricted Net Assets	793,731.04
Net Income	38,774.15
Total Equity	832,505.19
TOTAL LIABILITIES & EQUITY	836,557.19

- iii. Business Development We have started the fiscal year with 5 RFPs, 3 site visits, and we are expecting a site visit in the coming week.
- iv. Marketing/Workforce The ST Engineering job fair is on November 16th, and the Northwest Florida Construction Job Fair is coming up at PSC on December 4th. Thank you for joining us at the Manufacturer's Breakfast at Custom Control solutions. It was a successful event.
- b. ED Calendar Review
- c. Triumph/Legislative Funding Requests
- d. Other Business:
 - i. Membership
 - ii. Local Marketing
 - iii. Workforce Development
 - iv. PEDC Bylaw Review Update
- **6. Adjourn**: The board adjourned at 2:43 pm by Donnie McMahon.

The next FloridaWest Board of Director's Meeting will take place on December 12th, 2018 at 1:30pm.

Respectfully Submitted By:	
Rebecca Ferguson, Secretary/Tre FloridaWest EDA	easurer







BUSINESS DEVELOPMENT SUMMARY	
Total Pipeline	22
Active Projects	17
Existing 6	
New 11	
Site Visits	4
Business Retention Visits	4






Economic Development Pipeline - Project Rating

Indicates individual project rating/status with varied location decision factors and highly competitive environment:

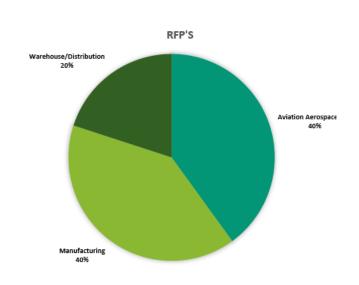
- (1) <u>Inquiry/Suspect</u> initial or early stage of activity (example: response for proposal (RFP), presentation of potential site/buildings, demographics, customized package supporting client's needs)
- (2) <u>Prospect</u> client actively engaged (example: site visit, narrowing location options/short-listed)
- (3) <u>Project</u> regular client interaction (example: multiple visits, site or building identified, or incentive process initiated)
- (4) <u>Imminent</u> client decision forthcoming (example: moving toward incentive application approval and local support
- (5) Announced project approved, client location formally public

Economic Development Pipeline

Project Code	# Jobs	Industry Sector	Status	Space Required	Lead	Project Rating
A08312016_WD	5	Warehouse/Distribution	Active	150,000	Direct	3
B12282016_MFG	35	Manufacturing	Active	60,000	Direct	4
A02202017_MFG	20	Manufacturing	Active	0	Direct	3
P07062017_MFG	15	Manufacturing	Active	0	Direct	3
T07172017_AAM	1325	Aviation	Active	200,000	Direct	3
F10012017_BSVC	5	Business Services	Active	20,000	Direct	3
V10302017_MFG	75	Manufacturing	Active	60,000	Direct	2
I02052018_MFG	75	Manufacturing	Active	155,000	Direct	4
D02202018_AAM	30	Aviation	Active	173,000	Direct	3
H004012018_MFG	140	Manufacturing	Active	200,000	Direct	2
A04162018_MFG	50	Manufacturing	Active	30 AC	Consultant	3
E07112018_MFG	40	Warehouse/Distribution	Active	200,000	Direct	2
V07132018_HQ	24	Headquarters	Active	10,000	Direct	2
C08022108_WD	200	Warhouse/Distribution	Active	100 AC	FGNW	2
B08102018_MRO	30	MRO	Active	TBD	Direct	2
M09182018_AAM	50	Aviation	Active	TBD	FGNW	2
F09242018_MFG	15	Manufacturing	Active	20 Acres	FGNW	1
C10022018_AAM	16	Aviation	Active	30,000	EFI	1
E10/04/2018_AAM	60	Aviation	Active	85,000	FGNW	1
\$10052018_MFG	15	Manufacturing	Active	20 Acres	FGNW	1
L10152018_MFG	12	Manufacturing	Active	40,000	Direct	2
N101918_MFG	45	Manufacturing	Active	10,000	FGNW	2
# Jobs	2,282		Total Space	1,393,000		



Total Request For Proposal (RFP) by Sector 5



Site Visits 4

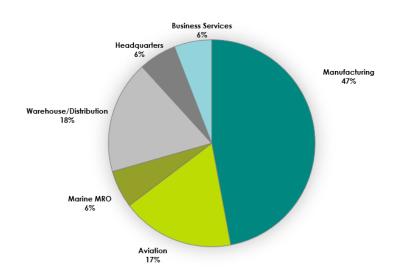
M09182018_AAM L10152018_MFG N101918_MFG

ACTIVE ACTIVE ACTIVE Dec. 2, 2018

Sept. 18, 2018, Nov.13, 2018 Oct. 18, 2018

Total Active Projects 17

11 RECRUITMENT 6 EXPANSIONS 2131 Jobs



Business Retention-Expansion 4 Visits

	Existing industry visits 2018-201	19	
Date	Visit	# Employee:	s Sector
10/23/18	Vivid Bridge	5	Business Services
11/02/18	IHMC	100	R&D
11/06/18	Ascend Performance Materio	888	Manufacturing
11/09/18	Custom Control	50	Manufacturing